


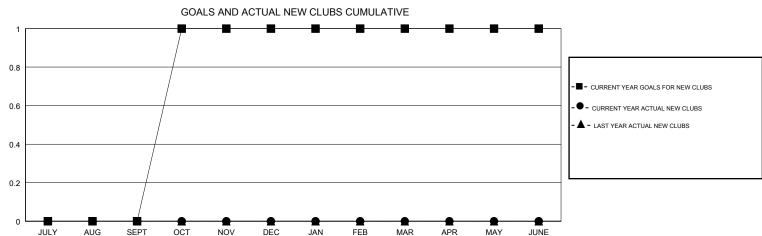
## MONTHLY MEMBERSHIP PROGRESS REPORT

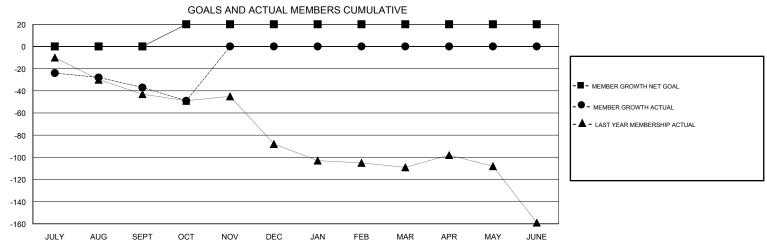
District 49 A

Results as of: 10/31/2018



l	- Oluk			in on bere			
	RESULTS FOR	R 2018-2019		RESULTS FOR 2018-2019			
QUARTER	NEW CLUB GOAL	NEW CLUBS	DROPPED CLUBS	QUARTER	MEMBER GROWTH NET GOAL	MEMBER GROWTH ACTUAL	DROPPED MEMBERS ACTUAL (including transfers)
JULY/AUG/SEPT	0	0	0	JULY/AUG/SEPT	0	52	84
OCT/NOV/DEC	1	0	0	OCT/NOV/DEC	20	14	26
JAN/FEB/MAR	0	0	0	JAN/FEB/MAR	0	0	0
APR/MAY/JUNE	0	0	0	APR/MAY/JUNE	0	0	0





DROPPED CLUBS: 0  DROPPED MEMBERS		18 CLUBS OF 38 ADDED 1 OR MORE NEW MEMBERS	GENDER DISTRIBUTION  MALE 675 (54.44%)  FEMALE 565 (45.56%)  Women Percentage Fiscal Year Goal: 49%	
DECEASED	5	CLICK HERE FOR CUMULATIVE	TOTAL FAMILY UNIT MEMBERS	307
CLUB CANCELLED	0	MEMBERSHIP DATA		101
OTHER	105		FAMILY MEMBERS PAYING HALF DUES	161
TOTAL	110			